Seegene 2016 Investor Relations

2016.06



Overview of Seegene

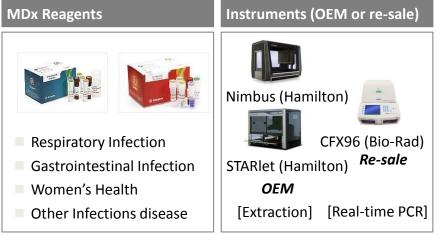
- CEO/CTO: Dr. Jong-Yoon Chun
- Established: Sept. 15, 2000
- Listed on KOSDAQ: Sept. 10, 2010
- Paid-in capital: KRW 13,117mn (as of Dec. 31, 2015)
- Number of employees: 243 (as of Dec. 31, 2015)
- Business area: Molecular Diagnostics(MDx)
- Key proprietary MDx technologies
- : DPO[™](2005), TOCE[™](2011), MuDT[™](2014)

🖌 Global Network

- Headquarter: Seoul, South Korea
- Foreign subsidiaries: Italy, UAE(Dubai), US, Canada
- Branch office : Germany
- Supplying reagents/instruments through 82 agencies
 - 21 distribution agencies in Korea
 - 61 distribution agencies in 55 overseas markets



Major Products



🔗 Seegene

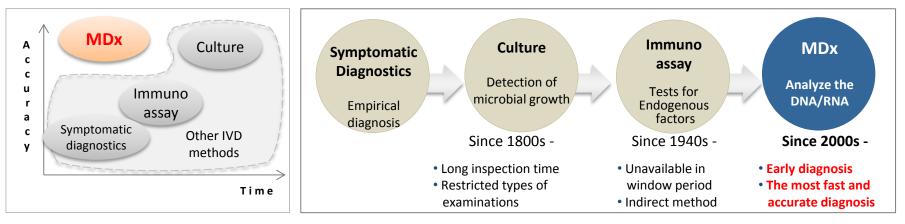
Industry Overview

IVD Market

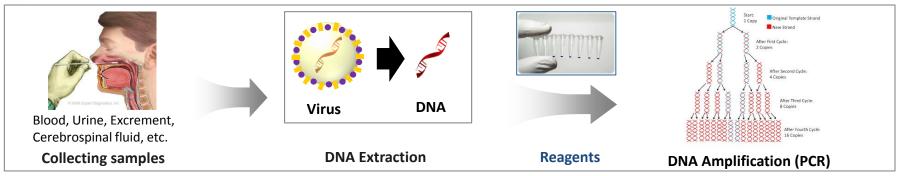
Classification of Diagnostics Methods

- In vivo Diagnostics : Analyze the health status inside of the human body. ex)X-ray, CT, MRI
- In vitro Diagnostics : Analyze the specimens derived from the body such as blood, urine etc.

Evolving IVD Method



Process of MDx

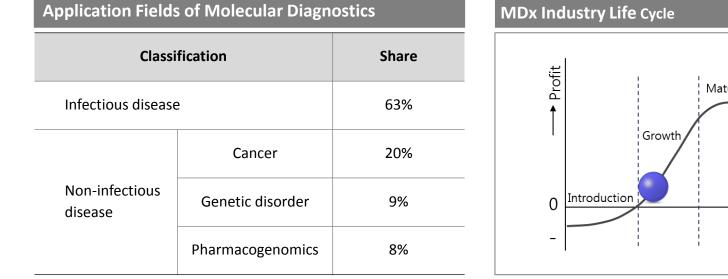




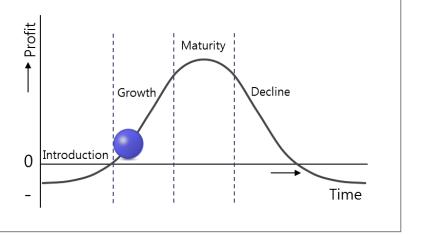
Market Size of IVD & MDx Industry

Classification		Market Size						
		`12	`13	`14	`15	`16	`17	CAGR (%)
Global IVD Market (Unit : USD bn)		45.7	48.7	52.2	55.9	60.1	64.7	7.2
MDx	Global (Unit : USD bn)	5.0	5.6	6.3	7.2	8.1	9.1	12.6
Market	Korea (Unit : KRW bn)	57.7	64.9	73.0	82.6	93.5	106.4	13.0

[Source] Analysis of the Global In Vitro Diagnostics Market, Frost & Sullivan(2013), Analysis of the Asia-Pacific Molecular Diagnostics Market, Frost & Sullivan(2013)



[Source] Molecular Diagnostics: Market Segmentation and Opportunities October 2010, DeciBio, Frost & Sullivan (2013)



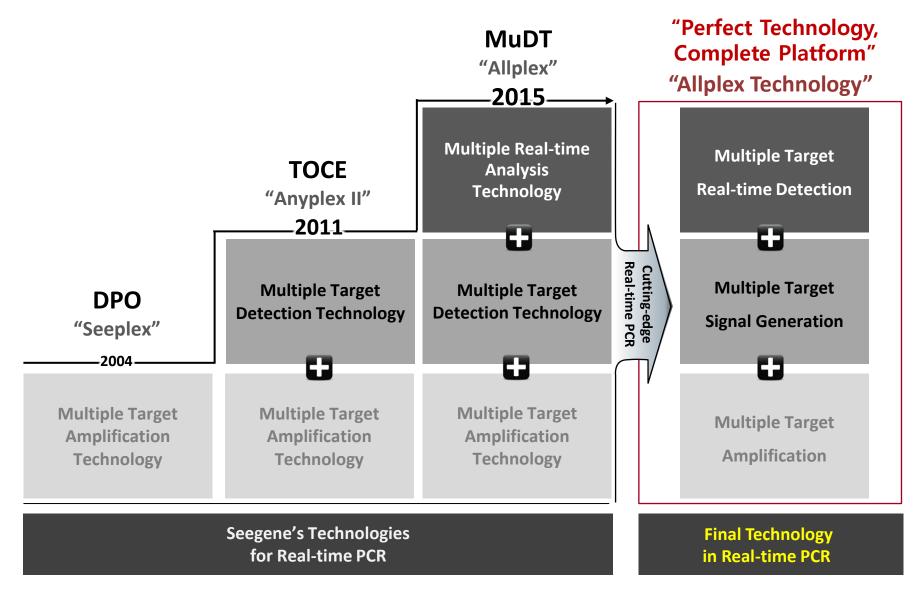
Competitive Positioning of Real-time PCR Technology

Patent	DNA amplification technologies	Companies	Homogeneous (Closed System)	Multiplex (> 10-plex)	SNP (> 10 point mutations	Quantification (> 10 analytes)
1983	PCR	Roche				
1989	bDNA	Siemens				
1989	Line Probe	Fujirebio				
1990	TaqMan	Roche				
1991	NASBA	bioMerieux				
1992	SDA	BD				
1993	Hybrid Capture	Qiagen				
1995	ТМА	Hologic				
1995	Invader	Hologic				
1996	Molecular Beacon	PHRI				
1997	Hyb Probe	Roche				
1999	Scorpions	Qiagen				
1999	Bead Technology	Luminex				
2011	TOCE	Seegene				•
2014	MuDT	Seegene				



Products & Pipeline

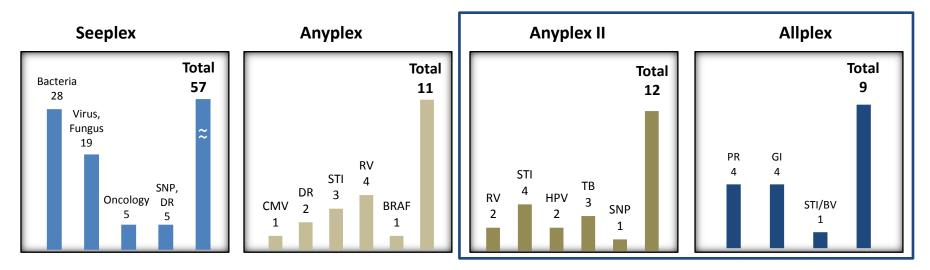
Technological Perfection of Real-time PCR





Commercialized Multiplex Products

- Real-time PCR Platform
- Trend on the development of High-multiplex diagnostic reagents



Global Certification

Korea(MFDS)	Korea(MFDS) EU(CE, CE0086)		Australia(TAG)	U.S.(FDA)
58 items	48 items	10 items	17 items	1 items
• Class IV: 1	• List B: 11	• Class III: 1	• Class III: 17	• 510(k)
• Class III: 51	• Others: 37	• Class II: 9	• Class II: 4	
• Class II: 2				
• Class I:4				

* Certified in other 16 countries



Comparison with Competitors' Cervical Cancer(HPV) Products



Performance Proved by Customers - WHO LabNet

WHO LabNet 2014 HPV DNA Proficiency study, 2015 IPV conference, Portugal, 2015

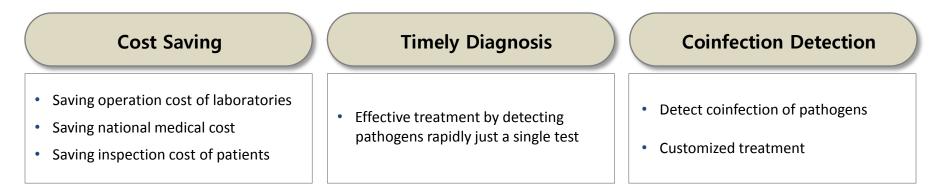
Type of HPV assay	No. of datasets	100% proficient		99-90%proficient	89-80% proficient	<80 % proficient	Not proficient
All assays	146	86		16	9	5	30
Anyplex II HPV28 (Seegene)	10	10		0	0	0	0
Onclarity (BD)	5	4		1	0	0	0
Linear Array (Roche)	14	7		1	1	0	5
HPV Direct Flow-chip (Master Diagnostica)	14	9		0	0	0	5
Papillocheck (Greiner)	5	4		1	2	1	1
CLART HPV 2/3 (Genomica)	4	0	• 10	0% proficiency a	t all 10 Lab particip	ants.	
In- house PCR (Luminex)	8	3	³ • Detection of all 5 HPV subtypes and its multiple co-infection				ection
Realtime PCR (Abbott)	3	1	The best Results regarding Sensitivity, Specificity and Reproducibility				



MuDT[™] based Allplex[™] Assay



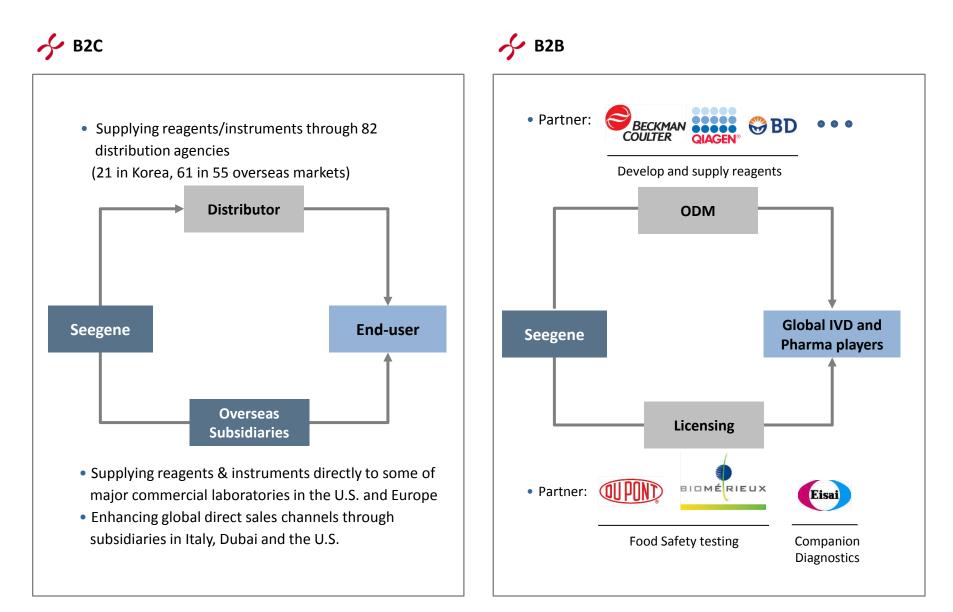
- One Channel, Multi-Ct : Provide Multi Ct(Quantitative info) in one Channel
- Adjustable Panel Composition by purpose of use : Full Panel / Selective Panel
- **Customized Diagnosis by Symptom :** Customized treatment by symptom, Virus/Bacteria Panel composition





Business Strategy

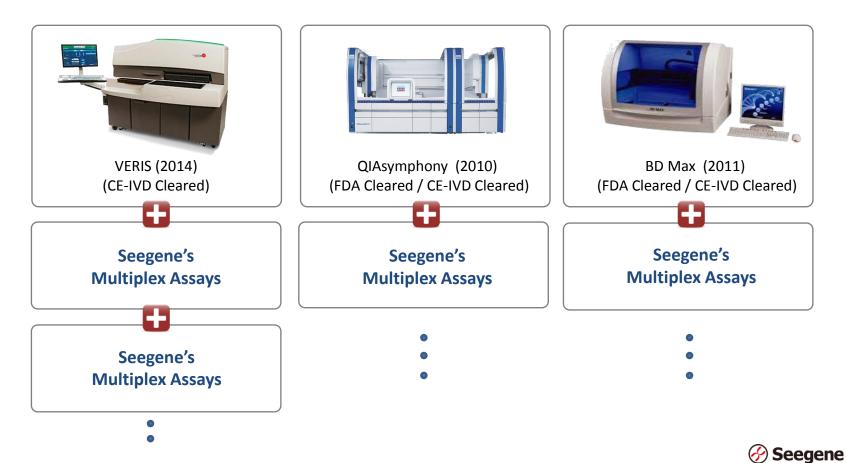
Business Model





ODM Partners

Partner	Beckman Coulter	Qiagen	Becton Dickinson	• •
Contract date	2014.11.13	2015.07.09	2015.09.15	_
Sales(2015)	\$20.6bn(Danaher)	\$1.1bn	\$10.3bn(IVD \$1.3bn)	
M/S	No.3 in IVD market(M/S 10.3%) No.1 in hematology market(M/S 33.3%)	No.3 in MDx market(M/S 11.6%) No.1 in HPV test market	No.4 in MDx market(M/S 9.2%) No.6 in IVD market(M/S 5.4%)	



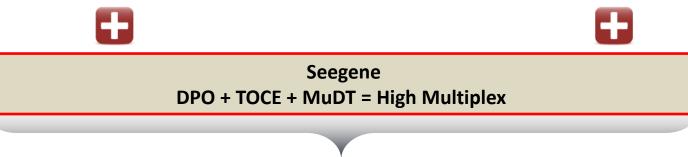
Rank of Global Companies

Global IVD Market

Rank	Company	M/S
1	Roche Diagnostics	18.3%
2	Siemens Healthcare	10.4%
3	Danaher(Beckman Coulter)	10.3%
4	Abbott	9.5%
5	ThermoFisher	6.2%
6	Becton Dinkinson	5.4%
7	Alere	4.5%
8	Sysmex	3.7%
9	bioMerieux	3.6%
10	Ortho Clinical Diagnostics	1.8%
-	Others	26.3%

Global MDx Market

Rank	Company	M/S
1	Roche Diagnostics	25.2%
2	Hologic	14.4%
3	Qiagen	11.6%
4	Becton Dickinson	9.2%
5	Abbott	8.4%
6	Cepheid	5.5%
7	Siemens Healthcare	5.2%
-	Others	20.5%



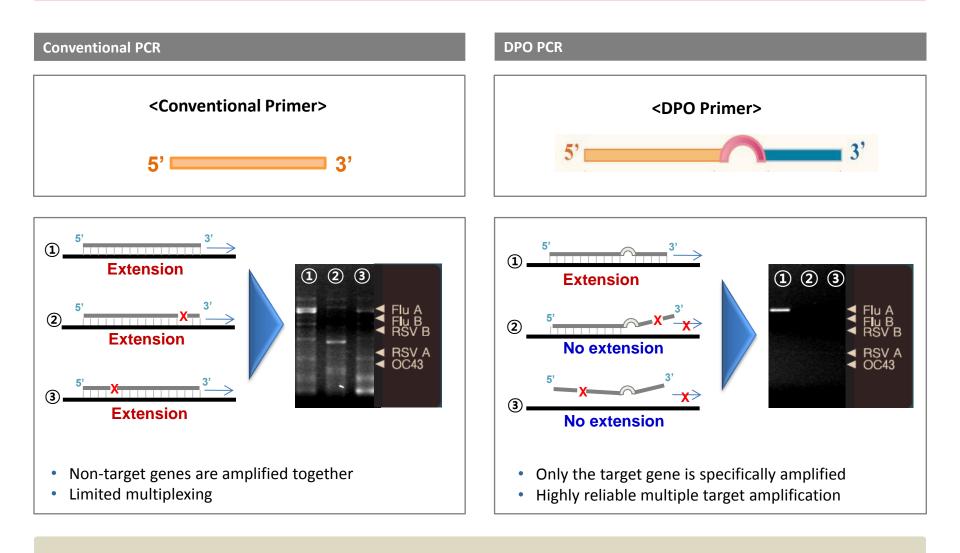
"Next Generation Gold standard of MDx CR"

[Source] Evaluate MedTech(2015). Analysis of the Global In Vitro Diagnostics Market, Frost&Sullivan(2014)



Key Proprietary Technologies

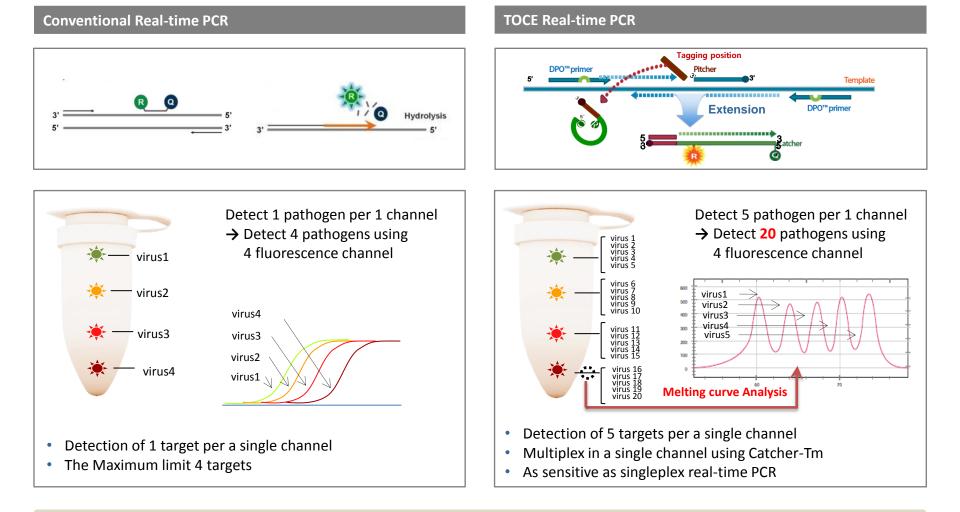
DPO[™] (Dual Priming Oligonucleotide)



Multiplex + High Accuracy = Realization of Multiplex MDx



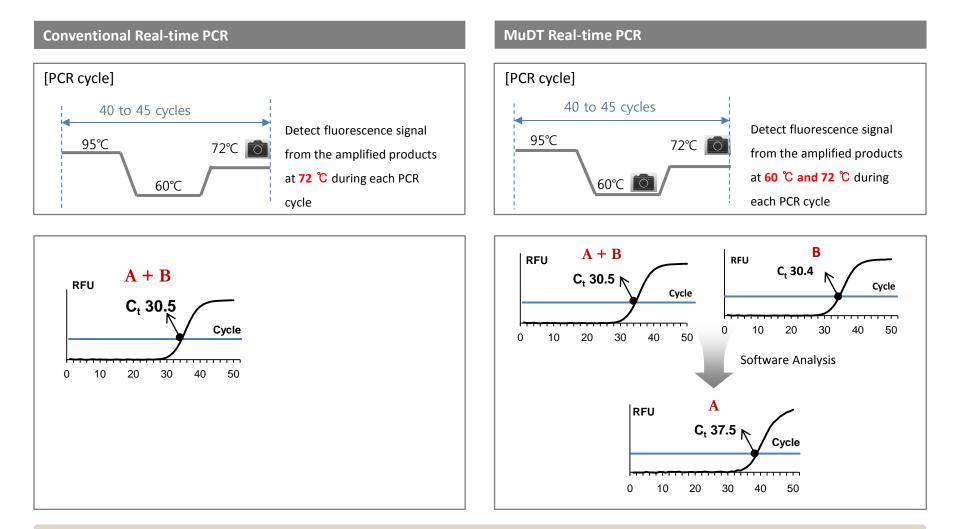
TOCE[™] (Tagging Oligonucleotide Cleavage & Extension)



High Multiplex Real-time PCR + Quantitative Analysis(Melting Curve Analysis)



MuDT [™](Multiple Detection Temperatures)



Multi qualitative/quantitative Analysis in Single channel = Multi C_t value in Single channel



Financials

Stock Information

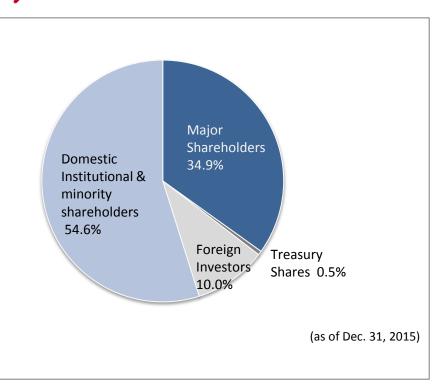
Overview of Stock Information

- Ticker : 096530 KQ
- Shares Outstanding: 26,234,020 (as of Dec. 31, 2015)
- Par value : KRW 500
- Market Cap: KRW 993bn (as of Dec. 31, 2015)
- Stock volume turnover: 262,400 per day
- 52 week High / Low : KRW 71,700 / 29,350

Subsidiaries

Subsidiary	Established
Arrow Diagnostics (Italy)	Jan, 2014
Seegene Middle East (UAE)	Oct, 2014
Seegene Technologies (USA)	Apr, 2015
Seegene Canada	July, 2015

Shareholder Structure



Major Shareholder	Ownership
CEO	18.1%
Related parties	16.8%



2016 Q1 Business Results (Consolidated)

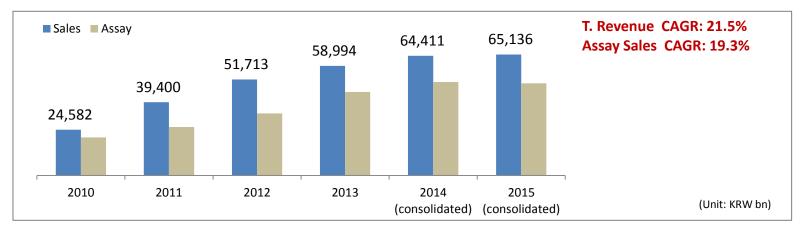
(Unit: KRW mn)	2016 Q1	2015 Q4	QoQ	2015 Q3	2015 Q2	2015 Q1	ΥοΥ	2015(YTD)
Revenue	17,232	16,976	1.5%	15,243	16,452	16,465	4.7%	65,137
Gross Profit	12,136	12,185	-0.4%	11,484	10,990	12,089	0.4%	46,748
SG&A	10,195	9,868	3.1%	10,121	9,040	9,081	12.3%	38,111
Operating Profit	1,941	2,317	-16.3%	1,363	1,950	3,008	-35.5%	8,637
Pre-tax Profit	1,547	210	636.7%	4,152	2,627	1,928	-19.8%	8,917
Net Profit	1,230	70	1657.1%	3,031	1,961	1,711	-28.1%	6,778

2016 Q1 Business Results (Non-Consolidated)

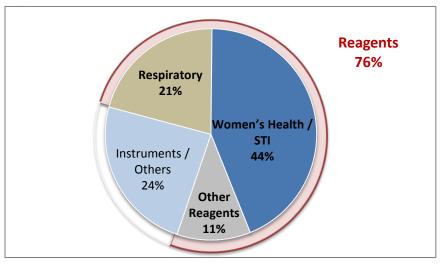
(Unit: KRW mn)	2016 Q1	2015 Q4	QoQ	2015 Q3	2015 Q2	2015 Q1	YoY	2015(YTD)
Revenue	13,402	13,471	-0.5%	13,120	14,170	13,103	2.3%	53,864
Gross Profit	9,757	10,376	-6.0%	10,119	10,128	10,066	-3.1%	40,688
SG&A	7,474	7,268	2.8%	7,962	7,039	7,357	1.6%	29,626
Operating Profit	2,283	3,108	-26.5%	2,157	3,089	2,709	-15.7%	11,063
Pre-tax Profit	1,792	1,036	73.0%	4,783	3,778	1,684	6.4%	11,281
Net Profit	1,655	1,022	61.9%	3,823	3,083	1,583	4.6%	9,512



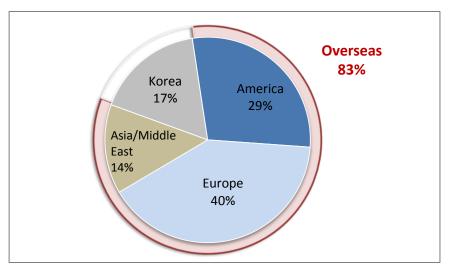








Revenue by Geography (2015)





Disclaimer

Any statement in this presentation about our expectations, beliefs, plans, objectives, assumptions or future events or performance are not historical facts and are forward- looking statements. These statements are often, but not always, made through the use of words or phrases such as "believe", "will", "expect", "anticipate", "estimate", "intend", "plan" and "would". For example, statements concerning proposed financial guidance, macroeconomic conditions, future results of operations, growth opportunities, product development, clinical trials, regulatory timelines and approvals, industry ranking, plans and objectives of management, the market for our stock, and future management and organization structure are all forward-looking statements.

Forward-looking statements are not guarantees of performance and involve both known and unknown risks, uncertainties and assumptions that may impact actual results. Levels of activity, performance or achievements may differ materially from those expressed or implied.

Seegene assumes no obligation and expressly disclaims any duty to update any forward-looking statements based on events after the date of this presentation or to reflect subsequent events.

